

Date: 7th August, 2019

To

**BSE** Limited

The National Stock Exchange of India Limited

P J Towers.

"Exchange Plaza",

Dalal Street.

Bandra - Kurla Complex,

Mumbai - 400 001

Bandra (E), Mumbai - 400 051

Scrip Code: 541450

Scrip Code: ADANIGREEN

Dear Sir,

Sub: Intimation under Regulation 30 of the SEBI (Listing Obligations and Disclosures Requirements) Regulations, 2015 - Presentation

The presentation on operational & financial highlights for the quarter ended 30th June, 2019 is attached herewith and the same is also being uploaded on our website.

You are requested to take the same on your record.

Thanking You

Yours Faithfully,

For, Adani Green Energy Limited (80g)

Company Secretary



## Disclaimer

Certain statements made in this presentation may not be based on historical information or facts and may be "forward-looking statements," including those relating to general business plans and strategy of Adani Green Energy Limited ("AGEL"), the future outlook and growth prospects, and future developments of the business and the competitive and regulatory environment, and statements which contain words or phrases such as 'will', 'expected to', etc., or similar expressions or variations of such expressions. Actual results may differ materially from these forward-looking statements due to a number of factors, including future changes or developments in their business, their competitive environment, their ability to implement their strategies and initiatives and respond to technological changes and political, economic, regulatory and social conditions in India. This presentation does not constitute a prospectus, offering circular or offering memorandum or an offer, or a solicitation of any offer, to purchase or sell, any shares and should not be considered as a recommendation that any investor should subscribe for or purchase any of AGEL's shares. Neither this presentation nor any other documentation or information (or any part thereof) delivered or supplied under or in relation to the shares shall be deemed to constitute an offer of or an invitation by or on behalf of AGEL.

AGEL, as such, makes no representation or warranty, express or implied, as to, and does not accept any responsibility or liability with respect to, the fairness, accuracy, completeness or correctness of any information or opinions contained herein. The information contained in this presentation, unless otherwise specified is only current as of the date of this presentation. AGEL assumes no responsibility to publicly amend, modify or revise any forward looking statements, on the basis of any subsequent development, information or events, or otherwise. Unless otherwise stated in this document, the information contained herein is based on management information and estimates. The information contained herein is subject to change without notice and past performance is not indicative of future results. AGEL may alter, modify or otherwise change in any manner the content of this presentation, without obligation to notify any person of such revision or changes.

No person is authorized to give any information or to make any representation not contained in and not consistent with this presentation and, if given or made, such information or representation must not be relied upon as having been authorized by or on behalf of AGEL.

This presentation does not constitute an offer or invitation to purchase or subscribe for any securities in any jurisdiction, including the United States. No part of its should form the basis of or be relied upon in connection with any investment decision or any contract or commitment to purchase or subscribe for any securities. None of our securities may be offered or sold in the United States, without registration under the U.S. Securities Act of 1933, as amended, or pursuant to an exemption from registration therefrom.

## AGEL: Sustainability with Profitability









## Contents

01	Highlights for Q1 FY20, Strategy, Industry and Sustainability
02	Q1 FY20 Operational Performance
03	Q1 FY20 Financial Performance
А	Appendix
	Restricted Group-1: Financials & Key Operational Numbers

# 01. Highlights for Q1FY20, Strategy, Industry and Sustainability

# AGEL: Leading Pan-India Renewable Player, Well Diversified Portfolio



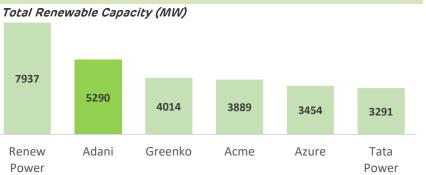
# 5,290 MW Portfolio, 2,220 MW Operational

64 Projects in 11 States

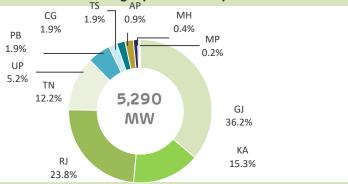




#### Amongst the Largest Renewable Utility Players in India<sup>2</sup>



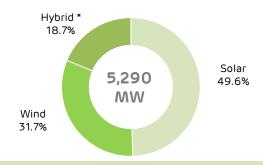
## Diversified Geographical Footprint<sup>1</sup>



#### Diversified Mix of Offtakers<sup>1</sup>



#### Diversified Fuel Mix<sup>1</sup>



#### AGEL is the only Large Listed Pure Play Renewable Power Producer in India

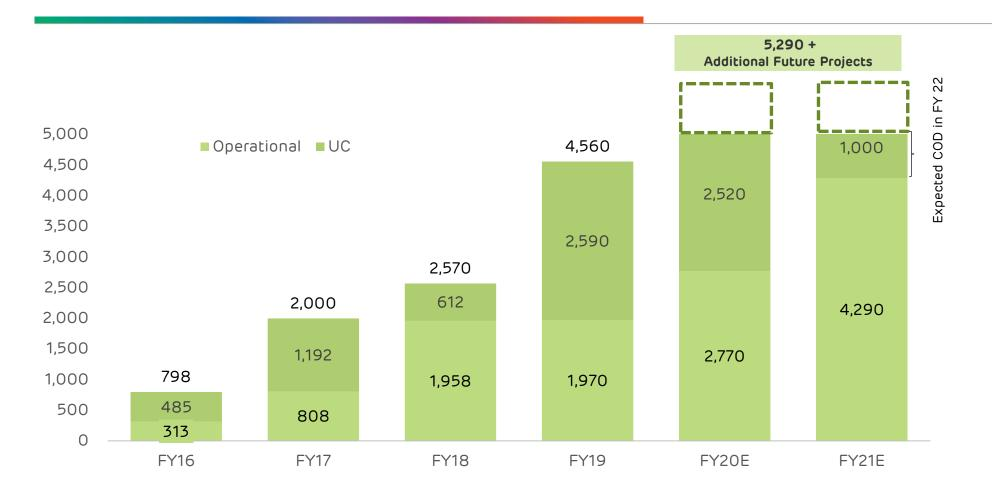
Notes: Exchange rate: 1 USD = 69.02 INR; Note: GJ – Gujarat; KA – Karnataka; RJ – Rajasthan; TN – Tamil Nadu; UP – Uttar Pradesh; PB – Punjab; CG: Chattisgarh; TS: Telangana; AP – Andhra Pradesh; MH – Maharashtra; MP: Madhya Pradesh; BESCOM – Bangalore Electricity supply company Ltd; PSPCL – Punjab State Power Corporation Limited:



<sup>&</sup>lt;sup>1</sup> As of Jun-19; <sup>2</sup> Source: Company Research / Only Solar & Wind capacities considered

<sup>\*</sup> Hybrid = Solar + Wind

## Development Risk Profile improving



In the forecast period given, AGEL is planning investments in international markets, primarily in the US, with approx. INR 100 Cr equity investment per year.

Over the years, the development risk of the portfolio has decreased due to higher operational base



## Profitable growth leading to superior returns

	Capacity (in MW)	Average Tariff (in Rs/kWh)	Completed / Expected Project Cost <sup>1</sup> (in Rs Cr)	Revenue <sup>2 &amp; 3</sup> (in Rs Cr)	EBITDA <sup>3</sup> (in Rs Cr)	Capex / EBITDA
Operational <sup>4</sup>						
Solar	2,048	4.94	12,759	2,253	2,129	5.99
Wind <sup>5</sup>	172	3.87	1,035	182	172	6.03
Total	2,220	4.86	13,793	2,435	2,301	5.99
Under Constru	ction					
Solar	575	2.76	2,331	390	362	6.45
Wind <sup>5</sup>	1,505	2.69	8,703	1,406	1,332	6.53
Hybrid	990	2.69	5,220	901	840	6.21
Total	3,070	2.70	16,254	2,696	2,534	6.42
Portfolio Total		3.61	30,047	5,131	4,835	6.22

<sup>1.</sup> Completed Project Cost net of GST refunds to further reduce by ~300Cr, further reducing Capex/EBITDA number

<sup>2.</sup> Solar plants Expected Revenue @ P50 & Wind plants Revenue @ P75

<sup>3.</sup> Estimated first full year operational Revenue & EBITDA at plant level and does not include Indirect corporate overheads

<sup>4.</sup> Includes 100 MW Solar Rawara Project at Rajasthan commissioned in August, 19 and 100 MW of OEM Wind commissioned in July 19

<sup>5.</sup> AGEL has entered into definitive agreements to acquire 100% interest in 100 MW Wind projects of an OEM on fulfilment of PPA milestones. Additionally it has agreed to buy further 100 MW wind projects from OEM, subject to definitive agreement execution in near future.

## Highlights Q1 FY'20



## Operational

#### M

#### **Financial**



#### **Portfolio**

#### Solar:

- ✓ Near P50 performance achieved for the portfolio @ 25.3% CUF
- ✓ Plant availability at 99.5%
- ✓ Grid availability at 98.7%
- √ 20 MW solar plant at Kanasar, Rajasthan conferred with Leadership In Performance award by CII

#### Wind:

- ✓ Plant availability at 86.8%
- √ 100% Grid availability
- ✓ AGEL's first Wind plant at Kutch, Gujarat achieved CUF of 65.5% vs. est. 50.1%

#### Performance:

- ✓ Revenue from Sale of Energy of Rs. 554 Cr, up 17%
- ✓ EBITDA of Rs. 496 crore, up 13%
- ✓ EBITDA Margin of 90%
- √ Cash Profit of Rs. 257 crore

#### Financing:

- ✓ USD 500 mn, 5yr Green Bond issued. Highest rated renewable issue from India at BB+
- ✓ Refinanced 648MW Kamuthi Solar Power project from PFC
- √ ~80% of operational portfolio refinanced

#### New commissioning:

- √ 50 MW Solar Power Project
  at Jhansi, UP in May'19
- √ 100 MW of 200 MW Solar Power Project at Rawara, Rajasthan in August'19
- √ 100 MW OEM Wind Power Project at Gujarat in July'19

#### Two New Bids Won:

- ✓ 130 MW Wind Project by SECI at Rs 2.83/kWh
- ✓ 600 MW Wind-Solar Hybrid Project by SECI at Rs 2.69/kWh
- √ Total portfolio of 5,290MW



## Recent Industry Developments

#### **Power Sector Policy Reforms**

- ☐ Ministry of Power mandates DISCOMs to open and maintain adequate LC as payment security mechanism under PPA.
  - Despatch to DISCOM will be scheduled after written confirmation by generators with regards to opening of LC by DISCOMs.
  - In case LC is not opened by DISCOM, resulting in non-scheduling of power, the DISCOM is liable to pay the fixed charges to the generator.
  - MNRE has clarified that fixed charges for Solar, Wind & small Hydro will be PPA tariff as signed by DISCOMs

#### Renewable Sector Reforms and Developments

- ☐ Amendment in Wind Guidelines allowing
  - 100% Possession of land till Commissioning instead of 7 months from PPA
  - Revision in CUF allowed once in 3 years from COD
  - Full tariff on power injected before Schedule Commissioning Date
- MoP has granted regulatory approval for 66.5 GW of transmission network for Wind and Solar power projects in TN, AP and KA.
- ☐ National Electric Mobility Plan 2020 Targets Deployment of Up to 7 Million EVs Across India
- ☐ India's Economic Survey forecasts \$330 Billion Investment in Renewable Sector by 2030



## Renewable bids in Q1 FY 2020: Disciplined approach

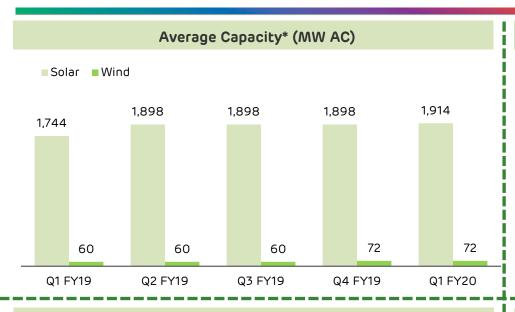
Tender	Туре	Total Auctions (MW)	Capacity Bid by AGEL (MW)	Capacity won by AGEL (MW)	Tariff offered by AGEL	Successful	L1 Bid Tariff	Weighted Average Tariff
GUVNL - Raghanesda Solar Park - Gujarat		700	-	-	-		2.65	
SECI - Dondaicha Solar Park – Maharashtra		250	-	-	-		2.87	2.61
GUVNL - Dholera Solar Park - Gujarat	Solar	1000	-	-	-		2.75	
SECI - ISTS - Solar Tranche-IV		1200	-	-	-	N/A	2.54	
SECI - Rajasthan Solar - Phase – II		750	-	-	-		2.50	
UPNEDA - Solar - Phase-III		500	-	-	-		3.02	
GUVNL - Wind Phase-II	Wind	1000	300	-	2.95	No	2.80	2 01
SECI ISTS Connected Wind -Tranche-7	vvino	1200	300	130	2.83	Yes	2.79	2.81
SECI- ISTS Hybrid - Tranche-2	Hybrid	1200	600	600	2.69	Yes	2.69	2.69
Total		7800	1200	730				

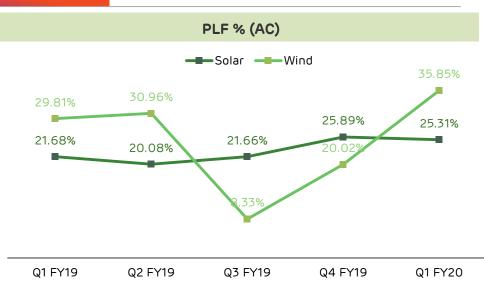
AGEL has adopted a conservative approach in bidding; AGEL won bids at tariffs above market average

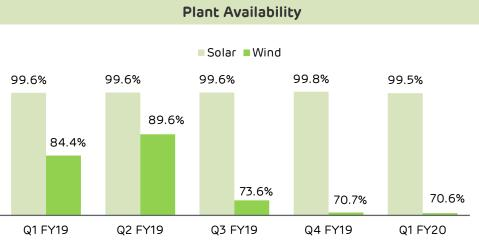


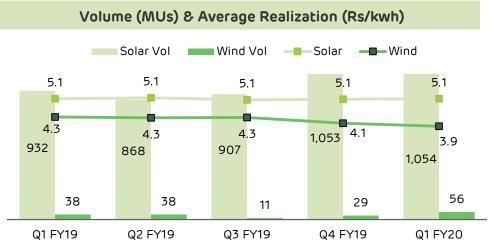
# O2. Q1 FY20 Operational Performance

## Operational Performance







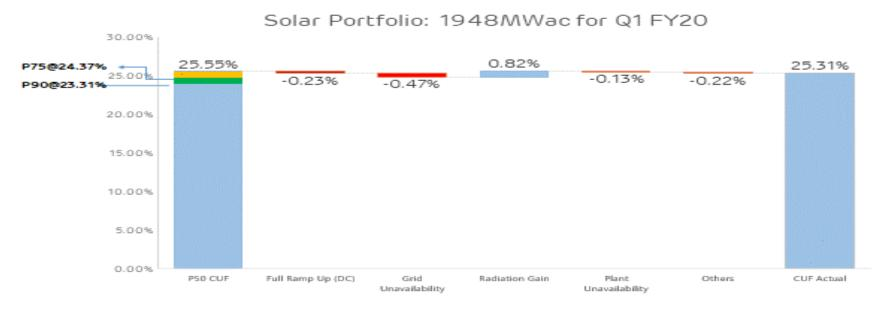




## 1.9 GW Solar Portfolio Operational Bridge Actual vs. Technical Estimates

#### Actual vs. Estimated Quarterly CUF for 1.9 GW<sub>AC</sub> Portfolio Target CUF 27.54% 28.00% 25.55% 26.00% 23.59% 24.00% 25,31% Actual 21.44% 22.00% 20.00% Q1 FY20 Q2 FY20 Q3 FY20 Q4 FY20

#### Annual CUF Target for existing solar capacity of 1948 MW is ~24.5%

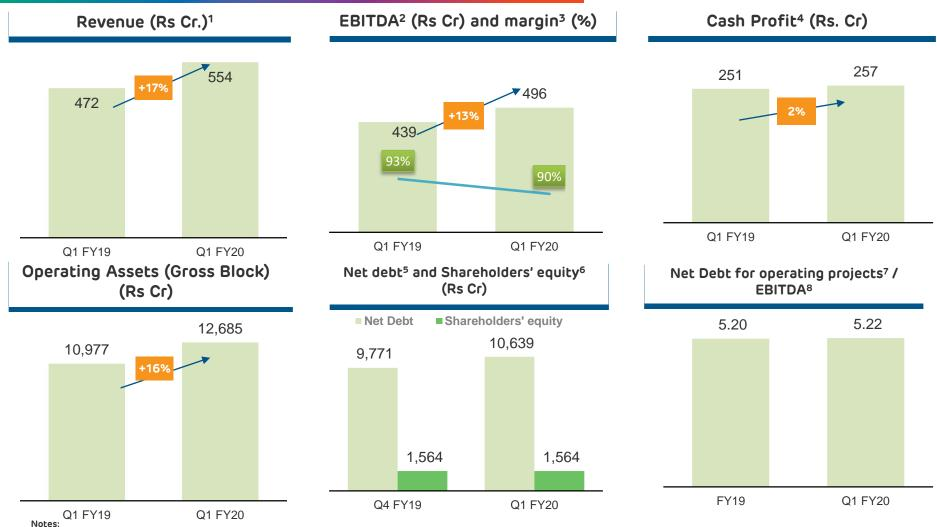




#### AGEL solar portfolio operating near P50 levels

# 03. Q1FY20 Financial Performance

# Robust financial performance driven by fully contracted cash flows



<sup>1</sup> Revenue reflects Sale of Energy only



<sup>&</sup>lt;sup>2</sup> EBITDA = Revenue from Operation – Cost of Material consumed - Other expenses including Employee benefit expense

<sup>&</sup>lt;sup>3</sup> EBITDA Margin represents EBITDA earned from power sales and exclude other items

<sup>&</sup>lt;sup>4</sup> Cash profit = EBITDA + Other income – Interest and other borrowing cost– income tax expenses

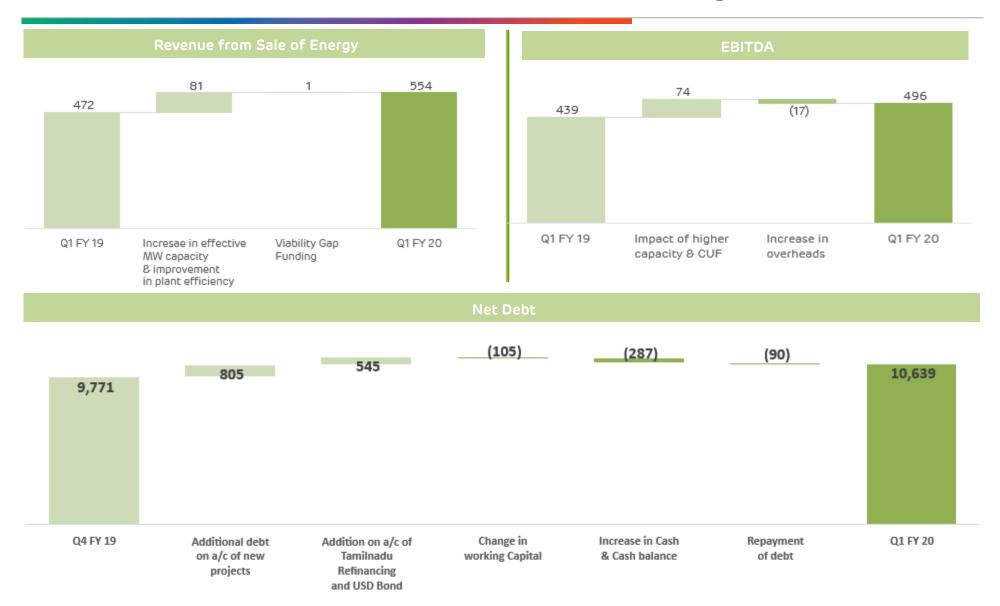
<sup>&</sup>lt;sup>5</sup> Net debt = long-term borrowings + short-term borrowings + current maturities of long-term borrowing + Capex Creditors (DA Bills) – Trade Receivables - cash and cash equivalents - bank and other bank balances - current investments- –sub debt (intercorporate deposit taken from related party)

<sup>6</sup> Shareholders' equity implies voting equity and does not include reserves and surplus, non-controlling interest & instruments entirely equity in nature

 $<sup>^{7}</sup>$  Net debt for operating project = Net Debt $^{5}$  -Debt taken for under construction project

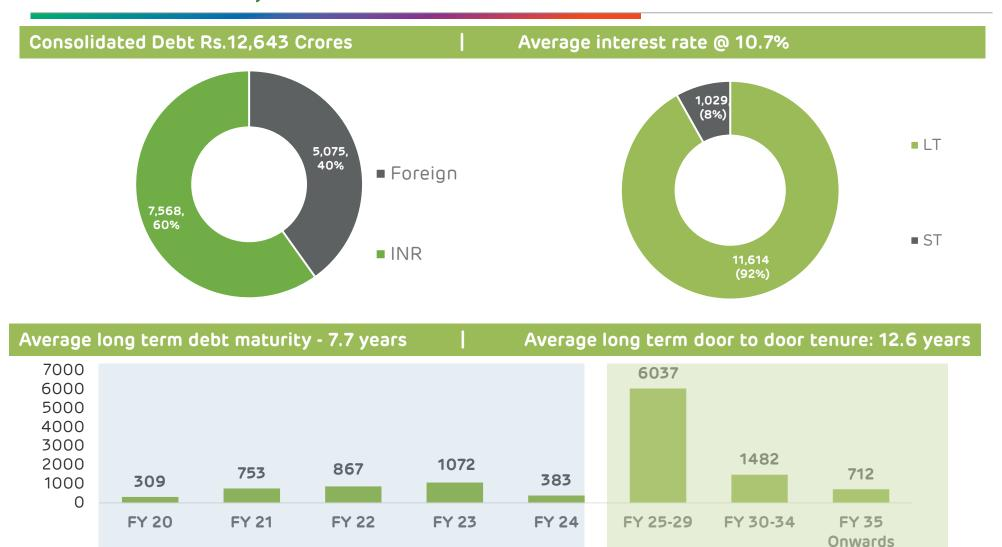
<sup>8</sup> EBITDA consider for trailing twelve months

## Revenue, EBITDA & Net External Debt bridge





## Debt Summary



Average interest rate - based on fully hedged basis and does not includes upfront fees and processing fees amortisation. Conversion Rate - USD - 69.02 INR





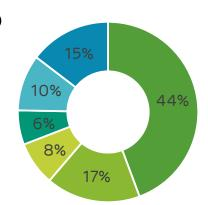
## Power Generation receivables Ageing

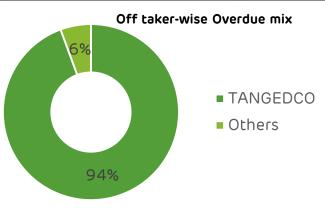
(Rs.Cr.)

		Overdue							
Off Takers	Not Due*	0-60 days	61-90 days	91-120 days	121-180 days	>180 days	Total Overdue**		
TANGEDCO	188	139	65	50	84	115	454		
NTPC	72	-	-	-	-	-	•		
SECI	52	-	-	-	-	-	•		
Others	70	7	3	3	3	11	27		
Total	382	146	68	53	87	126	481		

#### Receivable Ageing (in days)

- Not due
- 0-60 days
- 61-90 days
- 91-120 days
- 121-180 days
- >180 days





- ☐ Healthy debtor profile with significant prompt payment discount of Rs. 9 Cr. for Q1 FY20 and Rs. 24 Cr for FY19
- ☐ With Increase in NTPC / SECI operating capacity, receivables ageing expected to further improve.



<sup>\*</sup>includes unbilled revenue of Rs. 189 Cr

<sup>\*\*</sup> Late payment surcharge and disputed revenue not recognized as revenue, unless realized

## Financial Summary – Income Statement

Particulars (INR Cr)	Q1'20	Q4'19	Q1'19	FY19
Revenue from operation				
- Sale of Energy	554	544	472	1921
-Other Operating Income	107	137	-	137
Other income	14	38	10	73
Total Revenue	675	719	482	2131
Cost of material consumed and others	104	130	-	130
Other expenses including Employee benefit expense <sup>1</sup>	61	81	33	218
Interest and other borrowing cost	250	274	193	985
Derivative and Exchange difference	45	21	128	320
Depreciation and amortization expenses	248	293	227	1062
Total Expenses	708	799	582	2716
Less: Exceptional Items	98	•	•	•
Profit / (Loss) Before Tax	-131	-80	-99	-588
Deferred tax	-36	3	-30	-119
Income tax	3	5	5	6
Profit / (Loss) After Tax	<b>-9</b> 8	-88	-74	-475
EBITDA <sup>2</sup>	496	470	439	1710
Cash profit	Q1'20	Q4'19	Q1'19	FY19
Cash Profit <sup>3</sup>	257	229	251	792
Cash profit available for equity share holders <sup>4</sup>	167	135	156	413
Cash profit available per share	1.07	0.86	1.00	2.64

- 1. Includes Rs. 27 Cr expense for Q1 FY20, which is directly attributable to operations
- 2. EBITDA = Revenue from Operation Cost of Material consumed Other expenses including Employee benefit expense
- 3. Cash profit = EBITDA + Other income Interest and other borrowing cost– income tax expenses
- 19 4. Cash profit available for equity shareholders = Cash Profit as defined above scheduled repayment



## Other Financial Metrics

	<u> </u>	
		(Rs.Cr.)
EBITDA / Gross block	Q1′20	FY19
EBITDA (TTM)	1,767	1,710
Average Gross Block <sup>1</sup>	11,884	11,347
EBITDA / Gross block	14.9%	15.1%

## PBT based on SLM depreciation

## Currently, the Group is following WDV method of depreciation. Based on SLM, PBT would be as follows:

	Q1'20	Q4'19	Q1'18	FY19
EBDT <sup>2</sup> (Prior to exceptional item)	215	213	128	474
Depreciation based on SLM <sup>3</sup>	102	109	84	393
PBT	113	104	43	80

- 1. Based on Quarterly Average
- 2. EBDT = PBT + Depreciation + exceptional item
- 3. Life of asset for SLM considered, same as that in WDV



## AGEL's Strategic Priorities

## Growth and Returns Focus

- ✓ Vision to be one of the leading Global renewable players
- ✓ Disciplined investment decisions framework to add incremental shareholder value

#### Optimal Capital Management

- ✓ Leverage internal accruals to drive RoE with accretive growth
- ✓ Established pedigree to outperform WACC and commitment to maintain a strong credit profile.

## Project Execution

- ✓ Build on infrastructure expertise with consistent track record of creating industry leading infrastructure
- ✓ Leverage on vendor partnerships and relationships to support volumes, quality and cost

## Operational Excellence

- ✓ Drive high and predictable generation (Solar P50, Wind P75)
- ✓ Lower cost through preventive maintenance focus
- ✓ Institutionalized O&M organization and practices

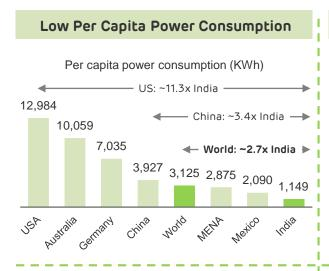
#### Stable Cash Flows

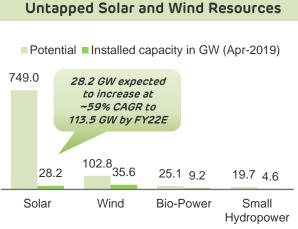
- ✓ Predictable cash flow with 100% contracted business with Long term PPA's (~25 years)
- ✓ Over 65% (on fully completed basis) with Govt. of India Owned Counterparties

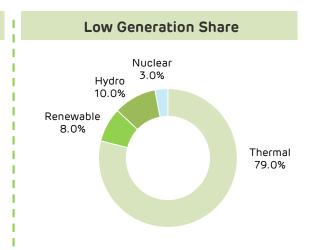


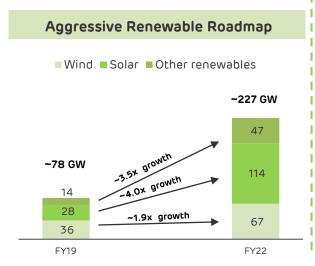
A. Appendix

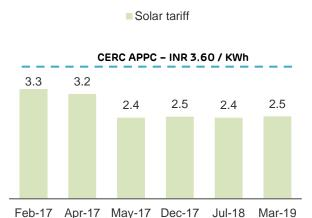
## Renewables - Attractive Industry Outlook











Renewables - A Competitive Power Source

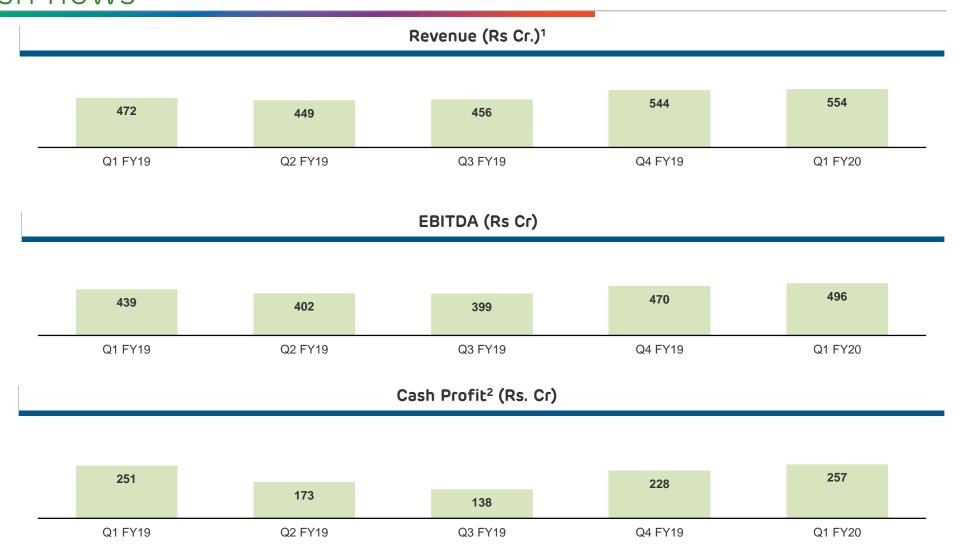
#### **Attractive Source of Energy**

- India's high import dependency for energy needs
- ✓ High irradiation & low resource risk
- Aggressive growth targets set by Government
  - ✓ Signatory to Paris Accord
  - ✓ Stated commitment to install ~227 GW of renewable capacity
- ✓ Complementary load profile



Source: CRISIL; Notes: RPO - Renewable Purchase Obligation; Exchange rate:  $1\,\text{USD} = 69.2679\,\text{INR}$ 

# Robust financial performance driven by fully contracted cash flows



Notes:



<sup>&</sup>lt;sup>1</sup> Revenue reflects Sale of Energy only

 $<sup>^{2}</sup>$  Cash profit = EBITDA + Other income - Interest and other borrowing cost- income tax expenses

## Asset Level Details - Operational

Wind Projects

Solar

Hybrid

SPV	Project Name / Location	Туре	Contracted	Capacity	Tariff	COD		Counterparty	
JP V	Project Name / Location	Type	Capacity (AC)	(DC)	101111	COD	Name	Credit Rating	Term
	AGETNL	Solar	216	260	7.01	Mar-16	TANGEDCO	ICRA (B)	25
	RSPL	Solar	72	86	7.01	Feb-16	TANGEDCO	ICRA (B)	25
AGETNL	KREL	Solar	72	86	5.76 <sup>18-2</sup>	Mar-16	TANGEDCO	ICRA (B)	25
	KSPL	Solar	216	260	5.10 <sup>1</sup>	Sept-16	TANGEDCO	ICRA (B)	25
	RREL	Solar	72	86	5.10 <sup>1</sup>	Sept-16	TANGEDCO	ICRA (B)	25
AGEUPL	Karnataka	Solar	240	282	4.574	Sept-17-Mar- 18	Karnataka ESCOMS	ICRA (B+ to A)	25
	Jhansi	Solar	50	60	5.07 <sup>5</sup>	May-19	UPPCL	ICRA (C)	25
KSPPL	Karnataka	Solar	20	23	4.364	Jan-18	BESCOM	ICRA (A)	25
	Punjab 100	Solar	100	113	5.88	Jan-17	PSPCL	ICRA (B+)	25
PDPL	UP - II	Solar	50	70	4.78	Jul-17	NTPC	Baa2/BBB-	25
PUPL	AP - Ghani	Solar	50	69	5.13	Oct-17	NTPC	Baa2/BBB-	25
	Rajasthan - 20	Solar	20	27	4.36	Nov-17	NTPC	Baa2/BBB-	25
	Tgana (open)	Solar	50	65	4.67	Dec-17	NTPC	Baa2/BBB-	25
	Tgana DCR	Solar	50	65	5.19	Dec-17	NTPC	Baa2/BBB-	25
	Karnataka - 100	Solar	100	140	4.79	Jan-18	NTPC	Baa2/BBB-	25
PSEPL	Chattisgarh	Solar	100	147	4.4253	Mar-18	SECI	ICRA (AA+)	25
FJEFL	Karnataka Pavagada - DCR	Solar	50	67	4.86	Feb-18	NTPC	Baa2/BBB-	25
	Karnataka - DCR	Solar	40	56	4.43	May-18	SECI	ICRA (AA+)	25
	Karnataka - 10	Solar	10	13	5.35	Oct-17	GESCOM	ICRA (B)	25
	Maharashtra	Solar	20	29	4.16 <sup>6</sup>	Mar-18	SECI	ICRA (AA+)	25
Wardha Solar	Karnataka	Solar	350	511	4.43	Feb-May18	SECI	ICRA (AA+)	25
ARERJL#	Rajasthan	Solar	100	140	2.71	Aug-19	MSEDCL	ICRA (B+)	25
AGEL – Lahori	MP	Wind	12	12	5.92	Mar-16	MPPMCL	ICRA (C+ & B+)	25
AWEGPL	Gujarat	Wind	48	48	3.92	Mar-17	GUVNL	ICRA (A+)	25
Mundra Wind	Gujarat	Wind	12	12	3.46	Feb-19	MUPL	ICRA AA+	25
INOX 1 @	Gujarat	Wind	50	50	3.46	Арг-19	SECI	ICRA (AA+)	25
INOX 2 @	Gujarat	Wind	50	50	3.46	May-19	SECI	ICRA (AA+)	25
Total			2,220	2,827					

- 1. Appeal has also been filed by KREL before APTEL for extension of control period and restoration of tariff.
- 2. KREL's 72 MW plant is split for Tariff purpose by TANGEDCO into 25 MW and 47 MW at Tariff of 7.01 Rs./kWh and 5.10 Rs./kWh respectively. The said order has been challenged before the Tamil Nadu High Court. On 07.08.2019, High Court of Tamil Nadu has directed to approach TNERC, Order copy is awaiting.
- 3. The Company has filed Force Majeure claim on account of stay order issued by the Hon'ble High Court of Chhattisgarh. SECI has not accepted our claim. Petition is being filed before CERC challenging the said reduction in tariff from Rs. 4.43/kwh to Rs. 4.425/kwh and LD deduction.
- 4. The Company has filled petition with KERC for extension of original PPA tariff instead of regulated tariff (Rs. 4.36/kwh) due to force majeure reasons.
- 5. As per UPERC order, tariff has been revised from Rs .8.44 to Rs. 5.07. Order has been appealed before APTEL, pleadings are on-going.
- 6. Petition filled before CERC for extension on account of Force Majeure, pleading are on-going
- @ AGEL has agreed to acquire 100% equity interest of 100 MW Wind projects, subject to the terms of the PPA; Projects have been recently commissioned in Q2FY'20
- # 100MW of 200MW ARERJL (Rawara) Solar has been recently commissioned on 2<sup>nd</sup> August'19



## Asset Level Details - Under Construction

Wind Projects

Solar

Hybrid

SPV	Project Name / Location	Туре	Capacity (AC)	Capacity (DC)	Tariff	COD	Counterparty		
							Name	Credit Rating	Term
ARERJL	Rajasthan	Solar	100	140	2.71	Aug-19	MSEDCL	ICRA (B+)	25
AGEONEL	Gujarat	Solar	150	210	2.67	Nov-20	GUVNL	ICRA (A+)	25
GSBPL	Gujarat	Solar	100	140	2.44	Aug-20	GUVNL	ICRA (A+)	25
Kilaj SMPL – SECI	Rajasthan	Solar	50	70	2.54	July-20	SECI	ICRA (AA+)	25
Kilaj SMPL – UPNEDA	UP	Solar	100	140	3.21	Sept-20	UPPCL	ICRA (C)	25
UPPCL	UP	Solar	75	105	3.08	Nov-20	UPPCL	ICRA (C)	25
AGEMPL - SECI 1	Gujarat	Wind	50	50	3.46	July-19	SECI	ICRA (AA+)	25
AGEMPL - SECI 2	Gujarat	Wind	50	50	2.65	July-19	SECI	ICRA (AA+)	25
AGEMPL - SECI 3	Gujarat	Wind	250	250	2.45	Nov-19	SECI	ICRA (AA+)	25
AREGJL	Gujarat	Wind	75	75	2.85	Jan-20	MSEDCL	ICRA (B+)	25
ARETNL - SECI 4	Gujarat	Wind	300	300	2.51	Feb-20	SECI	ICRA (AA+)	25
AWEGJL - SECI 5	Gujarat	Wind	300	300	2.76	Jul-20	SECI	ICRA (AA+)	25
INOX 3 @	Gujarat	Wind	100	100	2.65	July-19	SECI	ICRA (AA+)	25
AGETHREEL	Gujarat	Wind	250	250	2.82	Dec-20	SECI	ICRA (AA+)	25
AGESEVENLTD	Gujarat	Wind	130	130	2.83	Mar-21	SECI	ICRA (AA+)	25
Hybrid	Rajasthan	Hybrid	390	640	2.69	Sept-20	SECI	ICRA (AA+)	25
Hybrid	Rajasthan	Hybrid	600	990	2.69	Feb-21	SECI	ICRA (AA+)	25
Total			3,070	3,940					

Payment Security for all projects - 1 month invoice revolving LC. Additionally, for SECI projects, corpus fund covering 3 months is provided

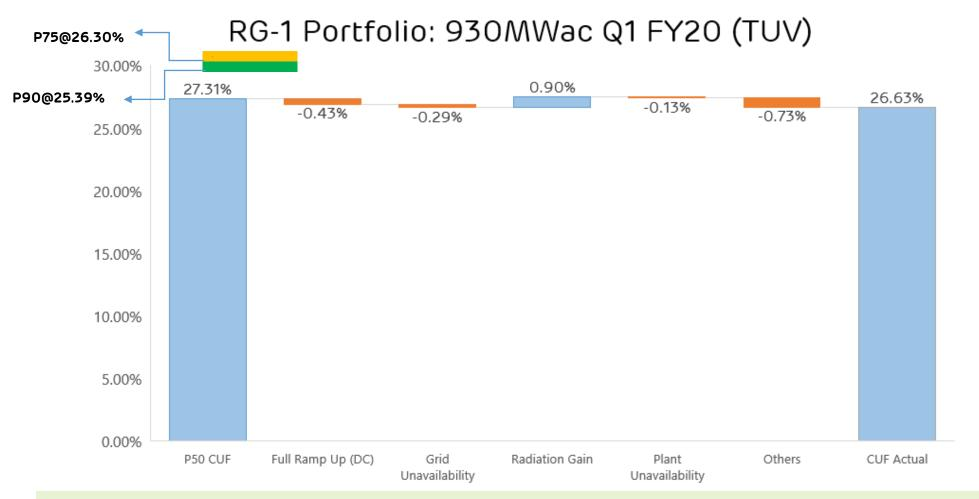
a AGEL is in the process of acquiring beneficial interest in the project, subject to the terms of the PPA

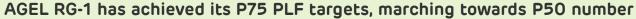


## Restricted Group-1

## 930 MW Solar Portfolio Bridge: RG-1

Actual vs. Technical Estimates









## RG-1 – Key Financial Number and Receivable Ageing

## Key Financial number

(Rs. Cr.)

Particulars (INR Cr)	Q1'20	FY19
Revenue from Operation	251	836
EBITDA	223	731

## Outstanding loan as on June 2019 of Rs 4,539 Cr

### Power Generation receivables Ageing

		Overdue								
Off Takers	Not Due*	0-60 days	61-90 days	91-120 days	121-180 days	>180 days	Total Overdue			
NTPC	72	-	-	-	-	-	-			
SECI	25	-	-	-	-	-	-			
UPPCL	9	-	-	-	-	-	-			
KREDEL**	35	5	2	2	2	9	20			
PSPCL	12	-	-	-	-	-	-			
GESCOM	2	0	0	0	0	2	2			
Total	154	6	2	2	2	11	22			

<sup>\*</sup>includes unbilled revenue of Rs. 83 Cr

#### AGEL RG-1 receivable days < 10

NTPC: National Thermal Power Corporation: SECI: Solar Energy Corporation of India Limited: UPPCL: Uttar Pradesh Power Corporation Limited PSPCL: Punjab State Power Corporation Limited: KREDEL: Karnataka Renewable Energy Development Ltd: GESCOM: Gulbarga Electricity Supply Company Limited: HESCOM: Hubli Electricity Supply Company Ltd; BESCOM: Bangalore Electricity supply company Ltd; MESCOM: Mangalore Electricity Supply Company Limited

<sup>\*\*</sup>HESCOM, BESCOM, CESE, MESCOM are part of KREDEL.

Thank You



#### Date & Time of Download: 07/08/2019 18:19:16

### **BSE ACKNOWLEDGEMENT**

Acknowledgement Number	943332
Date and Time of Submission	8/7/2019 6:19:04 PM
Scripcode and Company Name	541450 - Adani Green Energy Ltd
Subject / Compliance Regulation	Announcement under Regulation 30 (LODR)-Investor Presentation
Submitted By	Pragnesh Darji
Designation	Company Secretary &Compliance Officer

**Disclaimer**: - Contents of filings has not been verified at the time of submission.



## National Stock Exchange Of India Limited

Date of

07-Aug-2019

### **NSE Acknowledgement**

Symbol:-	ADANIGREEN
Name of the Company: -	Adani Green Energy Limited
Submission Type:-	Announcements
Short Description:-	Investor Presentation
Date of Submission:-	07-Aug-2019 06:21:09 PM
NEAPS App. No:-	2019/Aug/2618/2702

Disclaimer: We hereby acknowledge receipt of your submission through NEAPS. Please note that the content and information provided is pending to be verified by NSEIL.