

#### **Table of Contents**



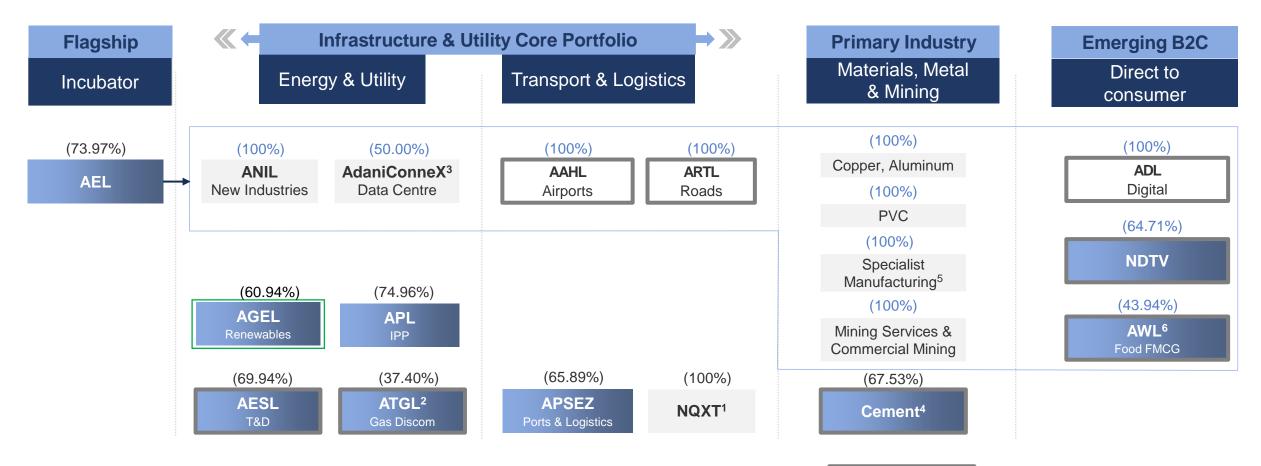
1		Adani Portfolio: Overview
2		India: Renewable Opportunity & AGEL: Company Profile
3		AGEL: Business Strategy
	3a	Origination and Development Readiness
	3b	Operational Excellence
	3c	Capital Management Philosophy
4		AGEL: ESG Framework & Commitments
5		AGEL: Investment Rationale
		Annexures



#### Adani Portfolio: A World class infrastructure & utility portfolio



#### adani



(%): Adani Family equity stake in Adani Portfolio companies (%): AEL equity stake in its subsidiaries Listed cos **Direct Consumer** 

#### A multi-decade story of high growth centered around infrastructure & utility core

1. NQXT: North Queensland Export Terminal | 2. ATGL: Adani Total Gas Ltd, JV with Total Energies | 3. Data center, JV with EdgeConnex, | 4. Cement includes 67.53% (67.57% on Voting Rights basis) stake in Ambuja Cements as on 31st December, 2024 which in turn owns 50.05% in ACC Limited. Adani directly owns 6.64% stake in ACC Limited. Ambuja Cements Ltd. holds 58.08% stake in Sanghi Industries Ltd. | 5. Includes the manufacturing of Defense and Aerospace Equipment | 6. AEL to exit Adani Wilmar JV, diluted 13.50% through Offer For Sale (13th Jan'24), residual stake dilution is pursuant to agreement between Adani & Wilmar Group. | AEL: Adani Enterprises Limited; APSEZ: Adani Ports and Special Economic Zone Limited; AESL: Adani Energy Solutions Limited; T&D: Transmission & Distribution; APL: Adani Power Limited; AGEL: Adani Green Energy Limited; AAHL: Adani Airport Holdings Limited; ARTL: Adani Roads Transport Limited; ANIL: Adani New Industries Limited; AWL: Adani Wilmar Limited; ADL: Adani Airport Holdings Limited; ARTL: Adani Roads Transport Limited; ANIL: Adani New Industries Limited; AWL: Adani Wilmar Limited; ADL: Adani Roads Transport Limited; ANIL: Adani New Industries Limited; AVII. Digital Labs Pvt. Limited; IPP: Independent Power Producer | NDTV: New Delhi Television Ltd | PVC: Polyvinyl Chloride | Promoter's holdings are as on 31st December, 2024.

#### Adani Portfolio: Decades long track record of industry best growth with national footprint



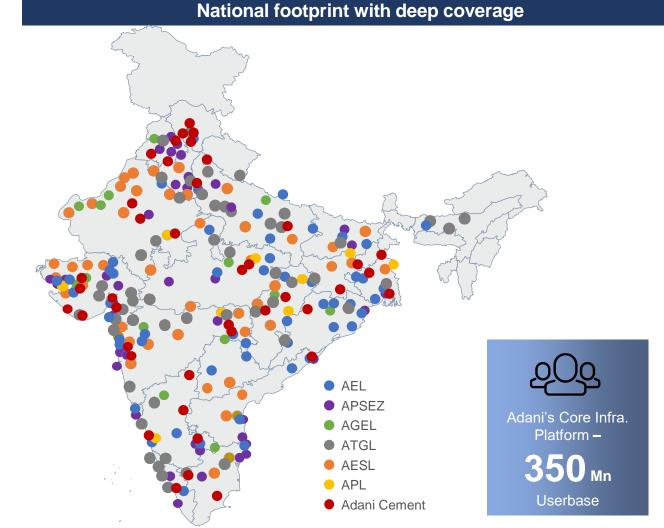
#### Secular growth with world leading efficiency



	lani
Growth	<b>4x</b> 6
EBITDA	<b>92</b> % 1,3,4







Note: 1. Data for FY24; 2. Margin for Indian ports business only I Excludes forex gains/losses; 3. EBITDA: Earning before Interest Tax Depreciation & Amortization I EBITDA: PAT + Share of profit from JV + Tax + Deferred Tax + Depreciation + Finance Cost + Forex Loss / (Gain) + Exceptional Items 4. EBITDA Margin represents EBITDA earned from power supply 5. Operating EBITDA margin of transmission business only, does not include distribution business I 6. Growth pertains to expansion and development aligned with market growth. Growth of respective Adami portfolio company vs. Industry growth is as follows: APSEZ's cargo volume surged from 113 MMT to 408 MMT (14%) between 2014 and 2024, outpacing the industry's growth from 972 MMT to 1539 MMT (5%). AGEL's operational capacity expanded from 0.3 GW to 10.9 GW (57%) between 2016 and 2024, surpassing the industry's growth from 46 GW to 143.6 GW (15%). AESL's transmission length increased from 6,950 ckm to 20,509 ckm (14%) between 2016 and 2024, surpassing the industry's growth from 3,41,551 ckm to 4,85,544 ckm (4%). ATGL expanded its geographical areas from 6 to 52 (27%) between 2015 and 2024, outperforming the industry's growth from 62 to 307 (19%). PBT: Profit before tax I ATGL: Adani Total Gas Limited I AEL: Adani Energy Solutions Limited I APL: Adani Green Energy Limited I Growth represents the comparison with respective industry segment. Industry segment. Industry segment. Industry segment. Industry segment. Industry source: APSEZ (domestic cargo volume): <a href="https://shipmin.gov.in/division/transport-research">https://shipmin.gov.in/division/transport-research</a> I Renewable (operational capacity): <a href="https://shipmin.gov.in/division/transport-research">I Renewable (operational capacity): Installed Capacity Report - Central Electricity Authority (cea.nic.in)</a> I AESL (ckms): <a href="https://shipmin.gov.in/division/transport-research">National Power Portal (npp.gov.in)</a> I ATGL (GAs): <a href="https://shipmin.gov.in/division/transport-research">Broc

#### Adani Portfolio: Repeatable, robust & proven transformative model of investment



#### **DEVELOPMENT**

#### Adani Infra (India) Limited (AIIL)

#### Origination

- Analysis & market intelligence
- · Viability analysis

#### **Site Development**

- Site acquisition
- · Concessions & regulatory agreements

**Longest Private HVDC** 

Line in Asia

#### Construction

- Engineering & design
- Sourcing & quality

#### **OPERATIONS**

#### Operations (AIMSL)

#### Operation

- Life cycle O&M planning
- Asset Management plan



**Energy Network Operation Center** (ENOC)

#### **Inspired Purpose & Value Creation**

· Delivering exceptional products & services for elevated engagement

**CONSUMERS** 

New C.E.O.

**Consumer | Employees | Other Stakeholders** 

Differentiated and many P&Ls



**India's Largest Commercial Port** (at Mundra)

ERFORMANC

Ž

(Mundra - Mohindergarh)

Strategic value **Investment Case** Mapping Development

Growth Capital - Platform

Infrastructure Financing Framework

World's largest

(at Khavda)

Renewable Cluster



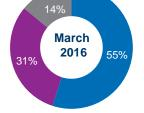


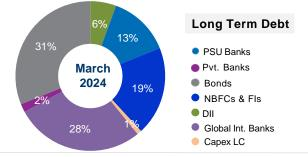


Policy, Strategy & Risk Framework



**Duration** Risk Matching Risk Management - Rate & Currency **Governance & Assurance Diversified Source of Capital** 





Continued Focus & Investment



**Human Capital Development** 

- Leadership Development Initiatives
- Investment in Human Capital

**Al enabled Digital Transformation** 

- Power Utility Business ENOC
- · City Gas Distribution SOUL
- Transportation Business AOCC

#### AGEL: Replicating Group's Simple yet Transformational Business Model



**Development** 

#### **Secure Sites & Connectivity**

~2,50,000 acres of resource rich sites for renewable in strategic locations ~5+ GW of PSP sites secured "RESOURCE AS VALUE APPROACH"

#### Resource Assessment

#### 50+ GW potential

Resource assessment completed

#### **Construction Readiness**

# Geotechnical studies & Special studies (AIIL)

Evacuation infrastructure readiness and detailed design planning completed, including simulations

#### **Operations**

#### **Must Run Status**

#### 100% Must Run Portfolio

as per Electricity Act, 2003

#### **Technology enabled O&M**

#### **ENOC**

Analytics driven O&M with AI based technology enabling high EBITDA margin (92% (1))

#### **AI Based Learning Capability**

# AIMSL – Deploying cutting edge solutions

Digital twins for Solar & Wind plants Long term resource forecasting tools

# Sustainable value creation

#### **Efficient Capital Management**

# Access to International markets

Diversified sources of funding Elongated maturities up to 20 years

#### **Construction Framework Agreement**

#### **US\$ 3.4 bn**

Revolving construction facility to ensure fully funded growth

#### **IG Ratings & ESG Income**

# IG rated Issuance – RG1 & RG2 (2)

**Green Certificates** 

#### Well-positioned for industry leading de-risked growth

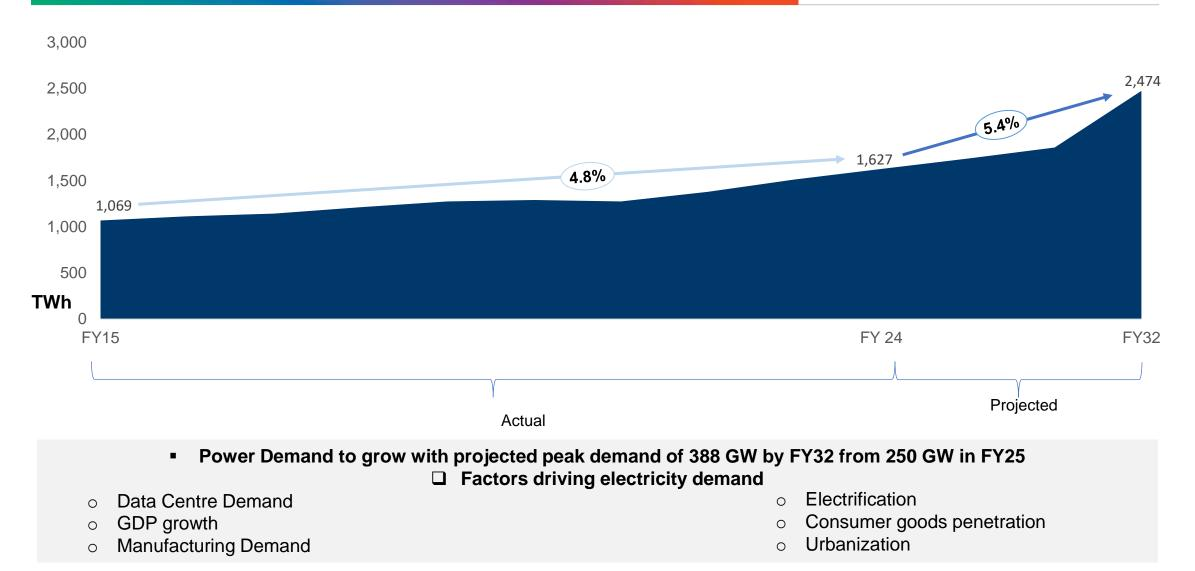


# 02

India: Renewable Growth Opportunity & Adani Green Energy Limited (AGEL): Company Profile

#### India power demand growing faster than historical growth rates

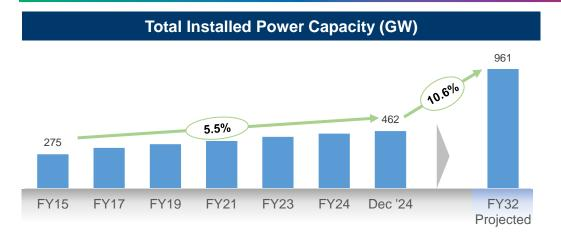


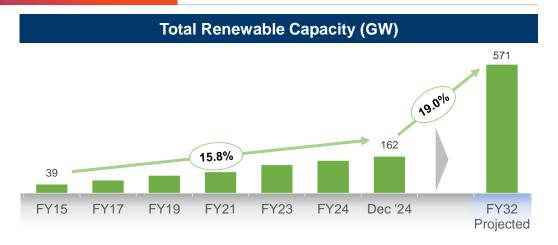


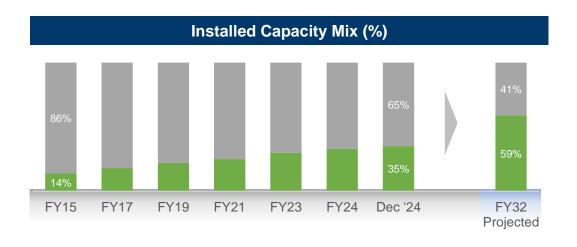
Source: CEA, TERI, NITI Aayog, NEP report 2024, Internal Analysis

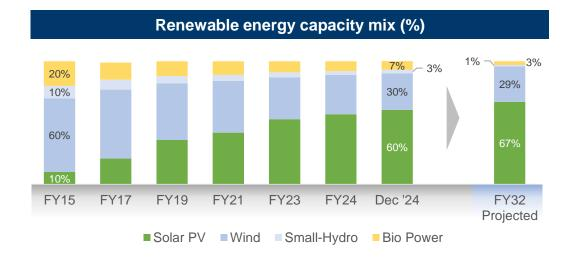
#### Robust RE growth so far but much more needed to match the demand growth









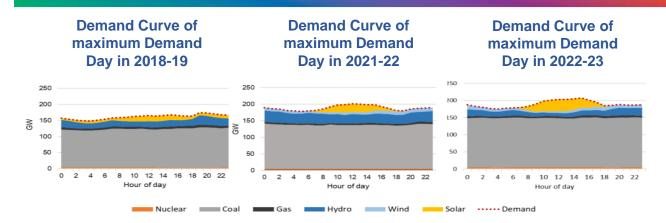


Renewables on a consistent growth path with continued growth in solar contribution

■ Renewables ■ Other Sources

#### India: Shifting peak power demand

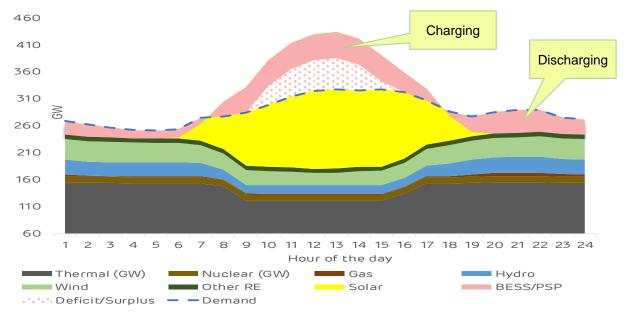






- Separation of Agriculture feeders enabling better load management, assured power supply during off-peak hours
- Promotion of solar pumps subsiding solar powered irrigation
- Energy efficiency Ujala scheme, Energy Conservation building code and smart metering





#### India can solve the supply-demand mismatch by:

- Power demand management shifting power load to daytime
- Flexing thermal and hydro
- Storage Hydro PSP and Batteries

As per CEA's National Electricity Plan – Volume II (Transmission), the peak demand by FY32 to be ~388 GW. RE contribution in the power supply is expected to increase from current 35% to 59% by FY32. Given the intermittent nature of RE sources, the energy storage systems are planned to be integrated in the grid - 47 GW BESS and 36 GW PSP capacity by FY32.

Load curve to flatten, however significant unmet demand during non-solar hours creates a strong case for Storage

#### **AGEL:** Committed to a sustainable future



#### **Holding Structure**

# Adani Family 60.9% GGG 7.2% PARTNERS QIA 19.8% 19.3% Public market investors TotalEnergies

#### **ESG Ratings**

Rating Agency	Rating/Score	RE Sector F	Ranking <sup>2</sup>
Rating Agency	Rating/ocore	Global	India
FTSE Russell	Score of 4.2 / 5  Constituent of FTSE4Good Index	3	1
SUSTAINALYTICS	ESG Risk Rating of 15	Top 15	2
ISS ESG ≥	Score of 76 / 100	Top 10	1
DRIVING SUSTAINABLE ECONOMIES Climate	Rated 'A-'	Leadership	Leadership
DRIVING SUSTAINABLE ECONOMIES Supply Chain	Rated 'A'	Topmost	Topmost
S&P Global	Score of 70 / 100	NA	2
CRISIL An S&P Global Company	Score of 66 / 100	NA	1

Robust foundation for a sustainable growth backed by strong sponsorship and strategic partnerships

<sup>1.</sup> Shareholding by funds managed by GQG Partners

<sup>2.</sup>The rankings represent AGEL's ranking (Global/India) in Renewable Energy sector/Alternative Electricity sector (Power Sector in case of CRISIL)

Note: Shareholding details for quarter ending Dec 2024

#### **AGEL:** Leading India's Energy Transition





Focused on delivering renewable power and storage solutions



Increased focus on **C&I** and **Merchant** opportunities to maximize value creation



Fully funded growth with disciplined capital management



Developing renewable projects at an **unparalleled scale** and speed



Driving operational excellence through increased **digitalization** 

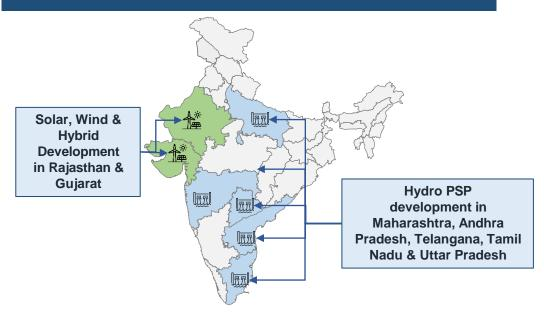


Setting new benchmarks in **ESG** practices

#### **Growth Strategy – 2030**



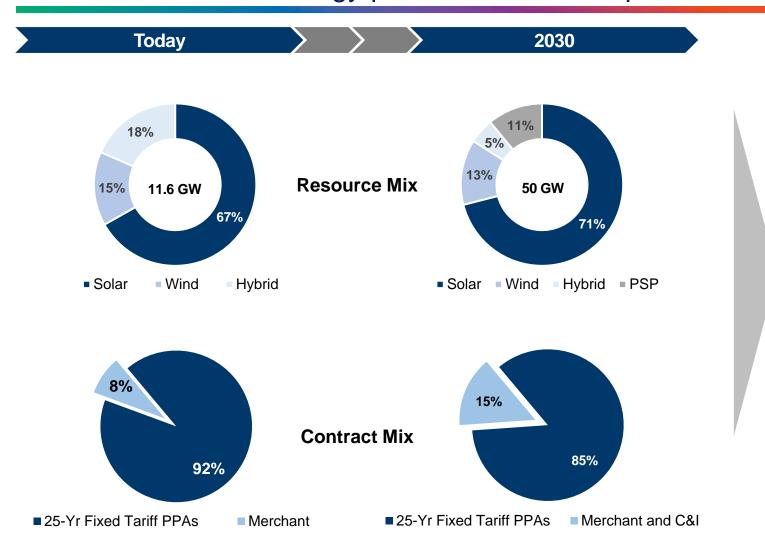
#### Well secured resource rich sites



#### Fully secured growth path to 50 GW by 2030

#### AGEL: Renewable energy portfolio evolution up to 2030



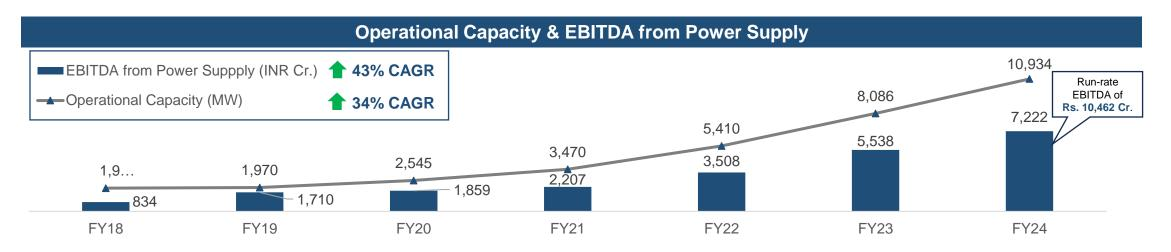


- 100% Must-run Portfolio
- 25-Year Fixed tariff PPAs to contribute majority of the portfolio
- Attractive tariffs in merchant and C&I
- Strong counterparty
   profile across the portfolio

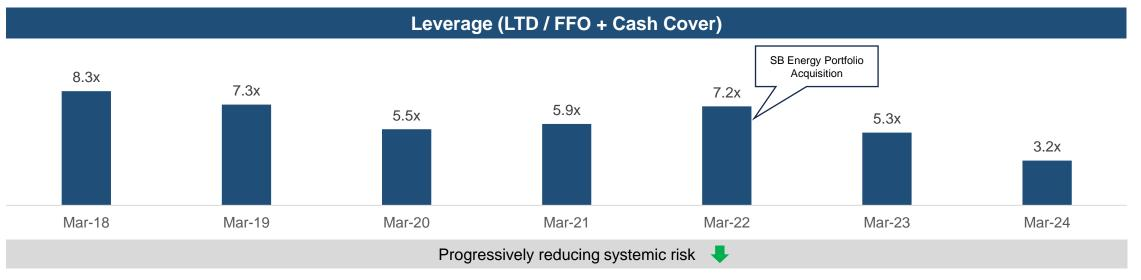
High-grading renewable portfolio to deliver higher margins while maintaining a predictable cashflow profile

#### AGEL: Growth & cash generation capability de-risked





Steadily increasing operating base thereby reducing the overall portfolio risk coupled with best-in-class EBITDA growth







Adani Green Energy Limited (AGEL):
Business Strategy



3a. Origination and Development Readiness

#### Expertise in Developing Mega Scale Renewable Energy Projects





Next Milestone - Khavda: Gujarat

648 MW

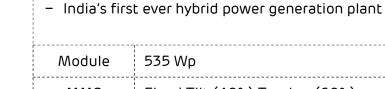


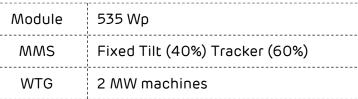
Then, the largest single location solar power plant

- Executed within a record time of 8 months

Module	330 Wp
MMS	Fixed Tilt (99%) Tracker (1%)







(Next Milestone)



- World's largest RE project spread over 538 sq. km, i.e., 5x of Paris

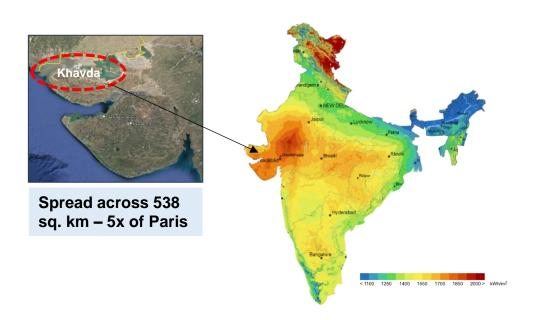
Module	Up to 580 Wp
MMS	Tracker (100%)
WTG	5.2 MW machines

Consistently setting new benchmarks for renewable energy industry with unmatched speed & scale of execution

#### Khavda: World's largest single-location Renewable Energy Project



#### Strategically located in Resource rich region of Gujarat



Arid, non-cultivable contiguous land perfectly suited for mega scale RE development

Solar irradiation of  $\sim 2,060 \, kWh/m^2$ Solar CUF of 33%

Wind speed of ~8 meters/ second Wind CUF of 35%+



#### A Renewable Energy Marvel in the Making

Significant Scale **Efficiencies** 

All projects to be developed on contiguous land in Khavda Renewable Park

Significant scale efficiencies in construction & O&M

**Well Planned Evacuation** 

Advance phase wise evacuation planning matching AGEL's project timelines

Connection to central grid and existing green corridor through high-capacity transmission lines including 765 kV

**Advance Design** planning

Customized to the terrain

Backed by extensive studies Topography survey

Geotechnical Investigation for Soil

Seismic Study

Centrifuge Study

Area Drainage Study

Soil improvement Tests for WTG foundation

Customized design planning for Cable laying, piling, extra high voltage (EHV) substation and more

Innovative execution

Deploying robotics and digitalization to deliver projects at an unprecedented scale and speed

**2.4 GW Operational** 



**30 GW** by 2029

Unprecedented scale and speed of execution with project management, execution & assurance through AIL

#### Energy storage development: Hydro Pumped Storage Projects



#### Kicked off 1st Hydro PSP in Andhra Pradesh on Chitravathi river



#### **Key Highlights**

- Installed Capacity 500 MW (2\*250MW)
- Annual Generation 1 TWh+

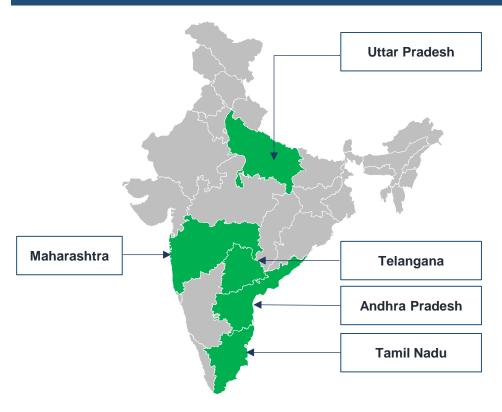
- Estimated Generation Hours 6.2 Hours
- Project land area 407 acres

#### Development activities completed with all approvals in place

- Feasibility Study and DPR
- ToR for Final Environmental Clearance
- Forest Clearance (NOC received)

- Land Purchase
- Site enabling infrastructure

#### **Development Pipeline across 5 states**



500 MW by 2027



5 GW+ by 2030

#### Targeted addition of 5 GW+ Hydro PSP capacity by 2030

DPR: Detailed Project Report | ToR: Terms of Reference | Map not to scale



3b. Operational Excellence

#### Operational excellence through Energy Network Operation Center (ENOC)





- Real time monitoring of operating assets across 12 states through ENOC at Ahmedabad
- Granular performance insights
- Predictive Maintenance optimizing Mean time between failure (MTBF)
- Suggests corrective actions in real time reducing Mean time to repair (MTTR)
- Industrial cloud partnership with Google for ML & AI capabilities

High plant availability (Solar)

Consistently improving CUF (Solar) <sup>2</sup>

**Enabling industry-leading EBITDA margins** <sup>1</sup>

~100%
In last 5 years

**25%**Up from 22% in FY19

92%

All enabled O&M capability driven by AIMSL leading to improved operations and better forecasting

<sup>1.</sup> FY24 EBITDA margin from Power supply

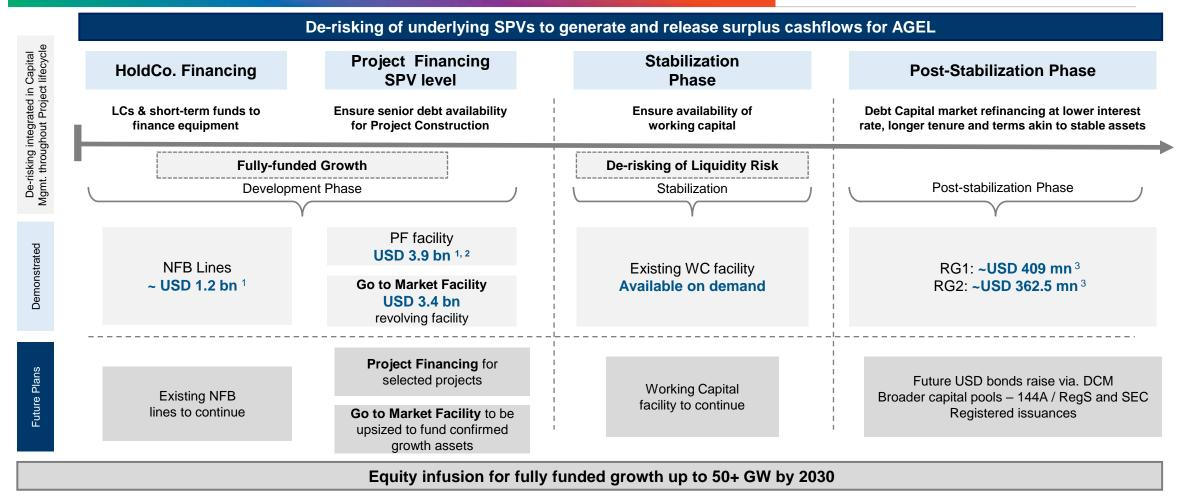
<sup>2.</sup> FY24 Solar CUF



3c. Capital Management Philosophy

#### Replicating Adani Business Model: Capital management philosophy





#### **USD 444 Mn**

Concluded 50:50 JV between AGEL & TotalEnergies for 1,150 MW portfolio



#### ~USD 1.1 Bn

Preferential Issuance of Warrants to Promoters

#### Maximising Stakeholder Value & De-risking projects with Disciplined Capital Management

<sup>2.</sup> Includes INR PF of 317 bn and other ECB of USD 0.22 bn





Adani Green Energy Limited (AGEL): ESG Framework & Commitments

#### Assurance backed ESG framework





#### **Guiding principles**

United Nations Global Compact

UN Sustainable Development Goals

SBTi

India Business & Biodiversity Initiative (IBBI)

Green Bond Principles

IFC E&S
Performance
Standards

#### **Disclosure Standards**

**TCFD** 

**TNFD** 

**GRI Standards** 

CDP disclosure

**BRSR** 


SASB

#### **Policy Structure**

- Environment & Energy as part of IMS policy
- Biodiversity Policy
  - Affirmative Action Policy (EV Support & Action)
- Human Rights Policy
  - Corporate Social Responsibility Policy
  - Occupational Health & Safety as part of IMS Policy
  - Board Diversity
- Code of Conduct
- Related Party Transaction Policy

#### Focus Area - UNSDGs









ESG: Environmental, Social & Governance | GRI: Global Reporting Initiative | CDP: Carbon Disclosure Project | TCFD: Task Force on Climate-Related Financial Disclosures | UNSDG: United Nations Sustainable Development Group CSR: Corporate Social Responsibility | SASB: Sustainability Accounting Standards Board | BRSR: Business Responsibility and Sustainability Reporting | IMS: Integrated Management System that essentially combines TNFD: Taskforce on Nature-related Financial Disclosures | SBTi: Science based targets initiative

#### **AGEL:** ESG updates



#### **Material Topic**

#### **Targets**

#### **Key ESG Initiatives/Achievements**

# Focus area UN SDGs

#### **Climate Change**



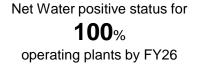
Committed to avoid GHG emissions through development

of **50 GW** RE project by 2030

Committed to adopt **65**%

EV by FY30

Resource conservation





Zero-Waste-to-Landfill (ZWL) certified for

100% of operating plants

# Occupational Health and Safety



Zero harm and Zero leak

#### **Climate Change**

- 14.6 Mn ton CO<sub>2</sub> emission avoided in 9M FY25
- GHG emission reduction: 99.7% less emission intensity per unit of generation (0.0016 GHG tCO<sub>2</sub> / MWh) in 9M FY25 v/s Indian grid average of 0.72 tCO<sub>2</sub> / MWh
- Achieved 28% against 65% EV commitment by FY30
- · Committed for Net Zero with SBTi

#### **Resource Management**

- 98.7% less Fresh Water consumption per unit of generation (0.037 kl/MWh) in 9M FY25 as against 3.5 kl / MWh, statutory limit for thermal power
- 100% of AGEL's operating capacity is single-use plastic free under CII Plastic Protocol
- Zero waste to landfill certified for all operational sites
- Water Positive for all operating plants more than 200MW

#### **Occupational Heath and Safety**

• 0.22 Mn continuous safe man hours, 0.33 LTIFR and 1,29,628 safety training hours in 9M FY25

#### **Supply Chain**

- Maintaining ESG evaluation for 100% critical suppliers.
- With an aim to reduce Scope 3 emissions, AGEL extensively engaged with the suppliers leading to 87% of manufacturing suppliers disclosing their GHG emissions through CDP supply chain program.

#### Sustainable Livelihood

7,233 direct/indirect job opportunities provided in 9M FY25









#### **AGEL:** Strong governance framework



Key governance areas	Key highlights
Board independence & diversity	<ul> <li>50% Independent Directors</li> <li>10% Women Directors (to be increased to 33% in longer term)</li> </ul>
Corporate responsibility, CSR & Nomination & Remuneration	<ul> <li>Corporate Responsibility Committee in place with 100% Independent Directors to provide assurance on ESG aspects</li> <li>Corporate Social Responsibility Committee in place with 67% Independent Directors</li> <li>Nomination and Remuneration Committee with 75% Independent Directors (100% Non-Executive/ Non-Promoter)</li> </ul>
Audit oversight	<ul> <li>Audit Committee consisting of 83% Independent Directors (100% non-promoter/ non-executive)</li> <li>Statutory Auditors : SRBC &amp; Co. (EY) and Dharmesh Parikh &amp; Co. (Joint Auditors)</li> </ul>
Risk management	<ul> <li>Risk Management Committee in place with 50% Independent Directors (75% Non-Executive, Non-Promoter)</li> <li>Sub-Committees of Risk Management Committee with at least 50% independent directors</li> <li>Information Technology &amp; Data Security Committee (67% independent directors)</li> <li>Mergers &amp; Acquisitions Committee (67% independent directors)</li> <li>Legal, Regulatory &amp; Tax Committee (100% independent directors)</li> <li>Reputation Risk Committee (67% independent directors)</li> </ul>
Related party transactions	<ul> <li>Detailed Policy in place for Related Party Transactions (RPT) to ensure all RPTs are on 'arms' length' basis</li> <li>All RPTs are reviewed by the Audit Committee and are duly disclosed in the annual report</li> <li>Material related party transactions undertaken after seeking prior shareholder approval, wherein related parties including promoter group cannot vote</li> </ul>
Stakeholders' relationship	<ul> <li>Stakeholders Relationship Committee in place with 67% Independent Directors</li> </ul>
Anti corruption & code of conduct	<ul> <li>Anti Corruption policy in place with Zero tolerance of corruption</li> <li>Code Of Conduct For Board Of Directors And Senior Management in place</li> <li>Insider Trading Code in Place</li> </ul>

#### **ESG** governance structure



#### Roles & responsibilities of ESG Apex Committee

- Provide organizational vision and overall direction to ESG program
- Review and approval on public disclosures on ESG (annual report, sustainability report, special disclosures)
- Allocate resources required by ESG Core Working Group
- Implementation of ESG Strategy

#### **Roles & responsibilities of ESG Mentors**

- Provide specific guidance and operational insights to ESG Core Working Group and ESG Champions
- Undertake quarterly review of activities led by ESG Champions



#### Key Investment Highlights



## Development & Execution Excellence

- Resource Availability: Strategic sites of 2,50,000 acres for solar and wind plant development and 5+ GW for PSP development backed by comprehensive geotechnical studies, fully prepared evacuation infrastructure, and meticulously crafted design work & resource analysis.
- Project Management, Execution and Assurance through AIL: Large team of skilled professionals having specialized knowledge & hands-on experience and 20,000+ vendor network ensuring effective and timely execution.
- AGEL operational capacity addition has outpaced the industry, achieving a CAGR of 41% in last 5 years (Industry CAGR ~13%) and is on track to achieve its stated target of 50 GW by 2030.

# Operational Excellence

- Analytics-driven O&M approach, anchored by a state-of-the-art ENOC through AIMSL, ensures ~100% plant availability (solar), consistent CUF improvement and cost reduction.
- Industry-leading EBITDA margins of 92%+ backed by the operational excellence

# Capital Management Philosophy

- Fully funded growth ensured through Revolving Construction Framework of USD 3.4 bn & Equity infusion of ~USD 1.5 bn through JV with TotalEnergies and Equity infusion by Promoters
- Growth risk delinked from Credit performance with ring fenced structures

#### **ESG**

- Ranked 1st in RE Sector in Asia and amongst Top 10 in RE Sector globally by ISS ESG in its latest ESG assessment
- Apart from driving decarbonization of the grid, focused on Water positivity, SUP Free, Zero Waste to Landfill & No net loss of Biodiversity

#### **Strong Sponsorship**

- Pedigree of Adani Family: leadership in infrastructure energy & utility and transport & logistics sectors
- Diversified equity base of high quality long only stakeholders
- Supply chain reliability with backward integration of solar and wind manufacturing at the portfolio level

#### Strong de-risked model supported by world leading ESG ratings

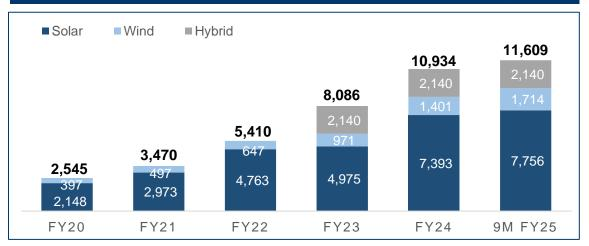
# Annexures

AGEL: Operational & Financial Performance

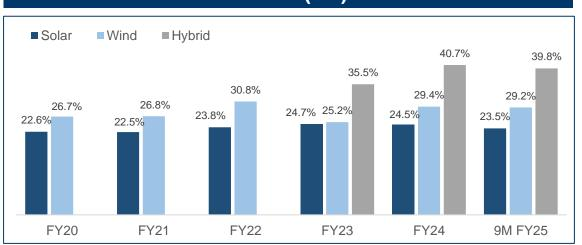
#### **AGEL:** Operational Performance



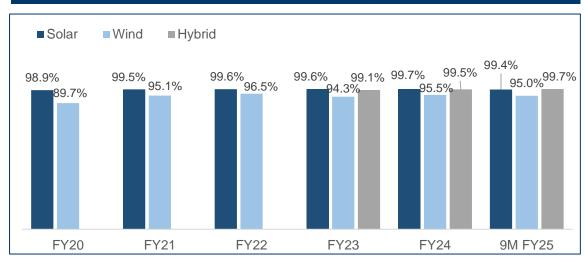
#### **Operational Capacity (MW AC – PPA capacity)**



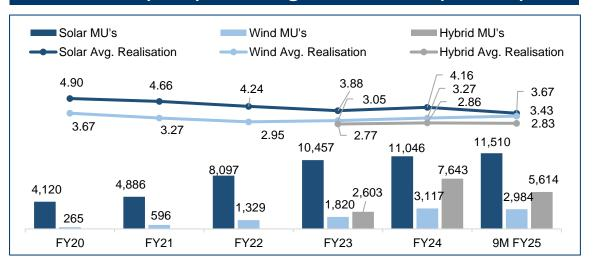
#### CUF % (AC)



#### **Plant Availability**

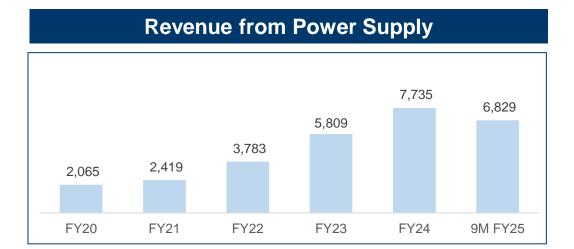


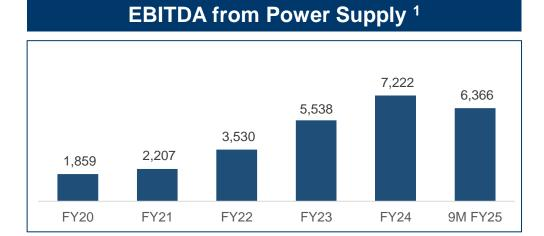
#### **Volume (MUs) & Average Realization (Rs/kwh)**

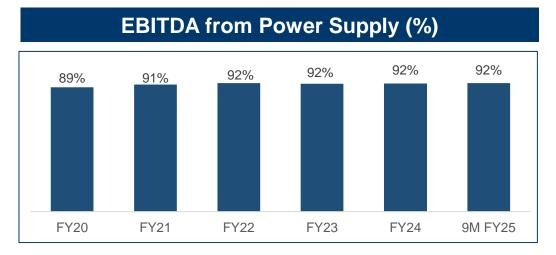


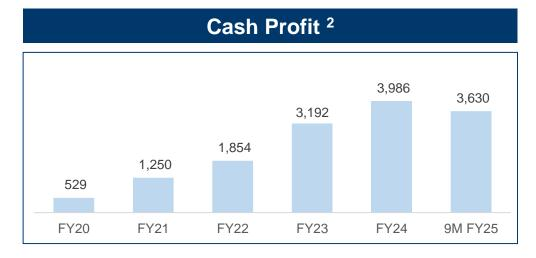
#### **AGEL:** Financial Performance











<sup>1.</sup> **EBITDA from Power Supply =** Revenue from Power Supply + Carbon credit income (part of Other Operating Income) + prompt payment discount - Employee Benefit Expenses excluding overseas expenses – Other Expenses excluding loss on sale of assets and such one-off expenses.

<sup>2.</sup> Cash Profit = PAT + Depreciation + Deferred Tax + Exceptional Items + Distribution to Total (which is part of finance cost as per IndAS) – other non-cash adjustments



# Annexures

**AGEL:** Asset Level Details

### **Asset Level Details:** Operational



SPV	Project Location	Туре	Contracted Capacity (AC)	Capacity (DC)	Tariff	COD/Operationalized	Counterparty Name	PPA Term
	Tamil Nadu	Solar	216	260	7.01	Mar-16	TANGEDCO	25
	Tamil Nadu	Solar	72	86	7.01	Feb-16	TANGEDCO	25
AGE23L	Tamil Nadu	Solar	72	86	7.01	Mar-16	TANGEDCO	25
7.02202	Tamil Nadu	Solar	216	260	7.01	Sep-16	TANGEDCO	25
	Tamil Nadu	Solar	72	86	7.01	Sep-16	TANGEDCO	25
AGEUPL	Karnataka	Solar	240	302	4.56	Mar-18	Karnataka ESCOMS	25
AGEUPL	Uttar Pradesh	Solar	50	60	5.07	May-19	UPPCL	25
KSPPL	Karnataka	Solar	20	23	4.36	Jan-18	BESCOM	25
	Punjab	Solar	100	105	5.875	Jan-17	PSPCL	25
DDDI	Uttar Pradesh	Solar	50	70	4.78	Jul-17	NTPC	25
PDPL	Andhra Pradesh	Solar	50	70	5.13	Oct-17	NTPC	25
	Rajasthan	Solar	20	26	4.36	Nov-17	NTPC	25
	Telangana	Solar	50	66	4.67	Dec-17	NTPC	25
	Telangana	Solar	50	66	5.19	Dec-17	NTPC	25
	Karnataka	Solar	100	140	4.79	Jan-18	NTPC	25
DOEDI	Chhattisgarh	Solar	100	147	4.425	Mar-18	SECI	25
PSEPL	Karnataka	Solar	50	66	4.86	Feb-18	NTPC	25
	Karnataka	Solar	40	56	4.43	May-18	SECI	25
	Karnataka	Solar	10	13	5.35	Oct-17	GESCOM	25
	Maharashtra	Solar	20	29	4.16	Mar-18	SECI	25
Wardha Solar	Karnataka	Solar	350	515	4.43	May-18	SECI	25
ARERJL	Rajasthan	Solar	200	281	2.71	Aug-19	MSEDCL	25
Kilaj SMPL	Rajasthan	Solar	50	72	2.54	Jul-20	SECI	25
4.05001	Uttar Pradesh	Solar	50	55	9.27	Oct-21	UPPCL	25
AGE23L	Uttar Pradesh	Solar	50	55	7.02	Aug-21	UPPCL	25

Solar

Wind

#### Asset Level Details: Operational (contd.)



SPV	Project Location	Туре	Contracted Capacity (AC)	Capacity (DC)	Tariff	COD/Operationalized	Counterparty Name	PPA Term	Counterparty Name
	Punjab	Solar	20	21	8.7	Mar-21	PSPCL	25	State Discom
	Punjab	Solar	10	11	8.65	Feb-21	PSPCL	25	State Discom
	Karnataka	Solar	5	6	4.36	Oct-21	GESCOM	25	State Discom
AGE23L	Karnataka	Solar	20	25	4.36	Mar-21	BESCOM	25	State Discom
AGEZSE	Karnataka	Solar	20	25	4.36	Feb-21	BESCOM	25	State Discom
	Karnataka	Solar	20	25	4.36	Mar-21	HESCOM	25	State Discom
	Karnataka	Solar	5	6	8.37	Jul-21	HESCOM	25	State Discom
	Karnataka	Solar	5	6	8.46	Oct-21	HESCOM	25	State Discom
ASEJTL	Rajasthan	Solar	50	74	NA	Nov-20	Merchant	NA	Merchant
GSBPL	Gujarat	Solar	100	150	2.44	Dec-20	GUVNL	25	Sovereign equivalent
AWETNL	Uttar Pradesh	Solar	25	37	3.08	Jan-21	NPCL	25	State Discom
AGEONEL	Gujarat	Solar	150	225	2.67	Jan-21	GUVNL	25	Sovereign equivalent
SEIL	Uttar Pradesh	Solar	20	23	7.54	Jan-21	UPPCL	25	State Discom
Kilaj SMPL	Uttar Pradesh	Solar	100	145	3.21	Feb-21	UPPCL	25	State Discom
Skypower	Telangana	Solar	50	58	5.37	Oct-17	TSSPDCL	25	State Discom
Sterling & Wilson	Telangana	Solar	25	26	5.17	Sep-17	TSSPDCL	25	State Discom
Sterling & Wilson	Telangana	Solar	50	58	5.26	Oct-17	TSSPDCL	25	State Discom
ASECOL	Uttar Pradesh	Solar	50	73	3.07	Apr-21	UPPCL	25	State Discom
ASEJFPL	Rajasthan	Solar	100	145	2.63	Nov-18	SECI	25	Sovereign
ASEJFPL	Rajasthan	Solar	200	290	2.48	Jul-19	SECI	25	Sovereign
ASEJTPL	Rajasthan	Solar	300	435	2.45	Oct-18	SECI	25	Sovereign
ASEAPSPL	Andhra Pradesh	Solar	250	375	2.73	Mar-20	NTPC	25	Sovereign

Solar

Wind

#### Asset Level Details: Operational (contd.)



SPV	Project Location	Туре	Contracted Capacity (AC)	Capacity (DC)	Tariff	COD/Operationaliz ed	Counterparty Name	PPA Term	Counterparty Name
ASEKANPL	Karnataka	Solar	200	300	2.82	19-Dec	SECI	25	Sovereign
ASEAPSPL	Andhra Pradesh	Solar	350	455	4.63	Jul-17	NTPC	25	Sovereign
ASERJOPL	Rajasthan	Solar	300	453	2.48	Jun-21	NTPC	25	Sovereign
VEIL	Odisha	Solar	40	40	4.235	Dec-19	SECI	25	Sovereign
ASEJA2PL	Rajasthan	Solar	150	215	2.61	Nov-22	SECI	25	Sovereign
ASEJA2PL	Rajasthan	Solar	62	87	NA	Mar-23	Merchant	NA	Merchant
ASEJA2PL	Rajasthan	Solar	88	125	NA	Nov-23	Merchant	NA	Merchant
AGE24AL	Gujarat	Solar	351	481	2.42	Jan'24	SECI	25	Sovereign
AGE24AL	Gujarat	Solar	149	204	2.42	Mar'24	SECI	25	Sovereign
AGE24BL	Gujarat	Solar	200	274	2.42	Feb'24	SECI	25	Sovereign
AGE24BL	Gujarat	Solar	300	411	2.42	Feb'24	SECI	25	Sovereign
A OED JODI	Rajasthan	Solar	180	247	2.65	Mar-24	SECI	25	Sovereign
ASERJ2PL	Rajasthan	Solar	150	213	2.65	Mar-24	SECI	25	Sovereign
AGE25AL	Gujarat	Solar	225	308	2.42	Mar-24	SECI	25	Sovereign
AGE25BL	Gujarat	Solar	500	685	2.42	Mar-24	SECI	25	Sovereign
AGE26BL	Gujarat	Solar	100	137	2.42	Mar-24	SECI	25	Sovereign
ARE55L	Gujarat	Solar	13	17	NA	Mar-24	Merchant	NA	Merchant
AHEJ5L	Gujarat	Solar	25	34	NA	Mar-24	Merchant	NA	Merchant
AGE24L	Gujarat	Solar	25	34	NA	Mar-24	Merchant	NA	Merchant
AGE25CL	Gujarat	Solar	25	34	NA	Mar-24	Merchant	NA	Merchant
ARE56L	Gujarat	Solar	25	34	NA	Mar-24	Merchant	NA	Merchant
ASEJ6PL	Gujarat	Solar	25	34	NA	Mar-24	Merchant	NA	Merchant
ARE57L	Gujarat	Solar	13	17	NA	Mar-24	Merchant	NA	Merchant
ARE41L	Gujarat	Solar	13	17	NA	Mar-24	Merchant	NA	Merchant
AGE26AL	Gujarat	Solar	13	17	NA	Mar-24	Merchant	NA	Merchant
AGE25L	Rajasthan	Solar	250	346	2.42	Dec-24	SECI	25	Sovereign
AGE24AL	Gujarat	Solar	113	155	NA	Dec-24	Merchant	NA	Merchant
	Total Solar		7,756	10,607	3.63				

Solar

Wind

#### Asset Level Details: Operational (contd.)



SPV	Project Location	Туре	Contracted Capacity (AC)	Capacity (DC)	Tariff	COD/ Capitalization	Counterparty Name	PPA Term
AGEL – Lahori	Madhya Pradesh	Wind	12	12	5.92	Mar-16	MPPMCL	25
AWEGPL	Gujarat	Wind	30	30	4.19	Mar-17	GUVNL	25
AWEGPL	Gujarat	Wind	18	18	3.46	Mar-17	GUVNL	25
AREKAL	Gujarat	Wind	12	12	3.46	Feb-19	MUPL	25
AWEKOL - SECI 1	Gujarat	Wind	50	50	3.46	Nov-19	SECI	25
AWEKSL	Gujarat	Wind	75	75	2.85	Jan-20	MSEDCL	25
AWEKOL - SECI 2	Gujarat	Wind	50	50	2.65	Mar-20	SECI	25
WORL - INOX 1	Gujarat	Wind	50	50	3.46	Apr-19	PTC India Limited	25
WTRL - INOX 2	Gujarat	Wind	50	50	3.46	May-19	PTC India Limited	25
WFRL – INOX	Gujarat	Wind	50	50	3.46	Jul-19	Merchant	25
AGE THREE LTD	Gujarat	Wind	250	250	2.82	Mar-21	SECI	25
AWEMP1	Madhya Pradesh	Wind	324	324	2.83	Sep-22	SECI	25
AGE FIVE LTD	Gujarat	Wind	130	130	2.83	Jun-23	SECI	25
AWEKFL	Gujarat	Wind	100	100	Merchant	Jun-23	Merchant	NA
AWEKFL	Gujarat	Wind	74	74	Merchant	Oct-23	Merchant	NA
AWEKFL	Gujarat	Wind	126	126	Merchant	Mar-24	Merchant	NA
ARE41L	Gujarat	Wind	250	250	Merchant	Jul-24	Merchant	NA
ARE48L	Gujarat	Wind	62	62	Merchant	Dec-24	Merchant	NA
	Total Wind		1,714	1,714	3.02			

SPV	Project Location	Туре	Contracted Capacity (AC)	Planned Capacity (AC)	Planned Capacity (DC)	Tariff	Counterparty Name	PPA Term
AHEJOL R	Poisethen	Hybrid	390	Solar: 360	Solar: 540	2.69	SECI	25
AHEJOL	Rajasthan	пурпи		Wind: 100	Wind: 100	2.09	SECI	
AHEJTL &	Rajasthan	Llubrid	600	Solar: 600	Solar: 840	2.69	SECI	25
AHEJET		Hybrid		Wind: 150	Wind: 150		SECI	
A CE TODI	Deiesthen	116.46.22.4	450	Solar: 420	Solar: 630	2.67	CECI	25
ASEJOPL	Rajasthan	Hybrid		Wind: 105	Wind: 105		SECI	
ALIE 151	Deissthau	t to de set at	700	Solar: 600	Solar: 870	0.04	0.5041	05
AHEJFL	Rajasthan	Hybrid	700	Wind: 510	Wind: 510	3.24	AEML	25
	Total Hybrid		2,140	2,845	3,745	2.87		
	Total Operational		11,609		16,066	3.09		

Solar

Wind

#### Disclaimer



Certain statements made in this presentation may not be based on historical information or facts and may be "forward-looking statements," including those relating to general business plans and strategy of Adani Green Energy Limited ("AGEL"), the future outlook and growth prospects, and future developments of the business and the competitive and regulatory environment, and statements which contain words or phrases such as 'will', 'expected to', etc., or similar expressions or variations of such expressions. Actual results may differ materially from these forward-looking statements due to a number of factors, including future changes or developments in their business, their competitive environment, their ability to implement their strategies and initiatives and respond to technological changes and political, economic, regulatory and social conditions in India. This presentation does not constitute a prospectus, offering circular or offering memorandum or an offer, or a solicitation of any offer, to purchase or sell, any shares and should not be considered as a recommendation that any investor should subscribe for or purchase any of AGEL's shares. Neither this presentation nor any other documentation or information (or any part thereof) delivered or supplied under or in relation to the shares shall be deemed to constitute an offer of or an invitation by or on behalf of AGEL.

AGEL, as such, makes no representation or warranty, express or implied, as to, and does not accept any responsibility or liability with respect to, the fairness, accuracy, completeness or correctness of any information or opinions contained herein. The information contained in this presentation, unless otherwise specified is only current as of the date of this presentation. AGEL assumes no responsibility to publicly amend, modify or revise any forward looking statements, on the basis of any subsequent development, information or events, or otherwise. Unless otherwise stated in this document, the information contained herein is based on management information and estimates. The information contained herein is subject to change without notice and past performance is not indicative of future results. AGEL may alter, modify or otherwise change in any manner the content of this presentation, without obligation to notify any person of such revision or changes.

No person is authorized to give any information or to make any representation not contained in and not consistent with this presentation and, if given or made, such information or representation must not be relied upon as having been authorized by or on behalf of AGEL.

This presentation does not constitute an offer or invitation to purchase or subscribe for any securities in any jurisdiction, including the United States. No part of its should form the basis of or be relied upon in connection with any investment decision or any contract or commitment to purchase or subscribe for any securities. None of our securities may be offered or sold in the United States, without registration under the U.S. Securities Act of 1933, as amended, or pursuant to an exemption from registration therefrom.

#### **Investor Relations**

#### **VIRAL RAVAL**

Head - Investor Relations viral.raval@adani.com

+91 79 2555 8581

#### **RUTUL SHAH**

Investor Relations Manager rutul.shah@adani.com

# **Thank You**



9M FY25 Earning
Presentation



FY24 Annual Report

