CDP SCORE REPORT - CLIMATE CHANGE 2023



Adani Green Energy Limited

Region Asia

Country/Area India

Questionnaire Electric utilities

Activity Group Renewable power generation

The CDP Score Report allows companies to understand their score and indicate which categories require attention to reach higher scoring levels. This enables companies to progress towards environmental stewardship through benchmarking and comparison with peers, in order to continuously improve their Climate Change governance. Investors will additionally receive a copy of the CDP Score Report upon request. For further feedback please contact your account manager or your key CDP contact.

Your CDP score

Average performance







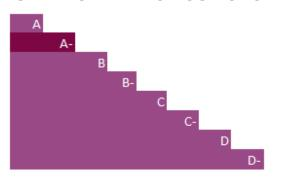


Renewable power generation

Asia

Global Average

UNDERSTANDING YOUR SCORE REPORT



Adani Green Energy Limited received an A- which is in the Leadership band. This is higher than the Asia regional average of C, and higher than the Renewable power generation sector average of B.

Leadership (A/A-): Implementing current best practices

Management (B/B-): Taking coordinated action on climate issues

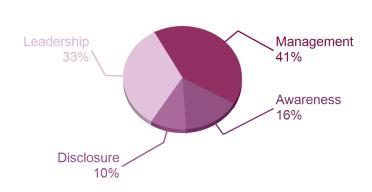
Awareness (C/C-): Knowledge of impacts on, and of, climate issues

Disclosure (D/D-): Transparent about climate issues

ACTIVITY GROUP PERFORMANCE

Renewable power generation

Your company is amongst 33% of companies that reached Leadership level in your Activity Group.



A sample of A-list companies from your Activity Group:

Atlantica Sustainable Infrastructure PLC

AYDEM YENİLENEBİLİR ENERJİ A.Ş.

Brookfield Renewable Partners L.P.

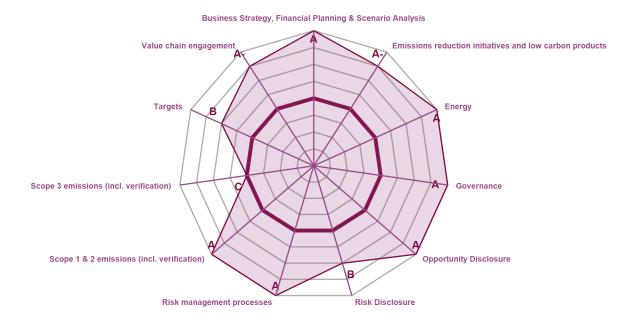
EDP - Energias de Portugal S.A.

ERG S.p.A

CDP SCORE REPORT - CLIMATE CHANGE 2023

DISCLOSURE INSIGHT ACTION

CATEGORY SCORES



If a company scored a C or below, they will not have been scored for Management or Leadership points (the dark purple line represents this).

Please download the 'CDP Scoring Introduction' for more information.

CATEGORY SCORES BENCHMARKING





Scenario analysis Yes, qualitative and quantitative

Each category score in the bar chart represents the progression within each scoring level. Some categories have not been included for category score breakdown as either not enough questions feed into these categories to give a representative score or they are not scored at both Management and Leadership levels. Scoring categories are groupings of questions by topic. They are sub-groups of the 2023 questionnaire modules and are consistent across all sectors. Weighting applied to each category varies across sectors to highlight the areas most important to environmental stewardship in specific sectors.

To find out more about category weightings for each sector, please download the 'CDP Scoring Categories and Weighting' documents.